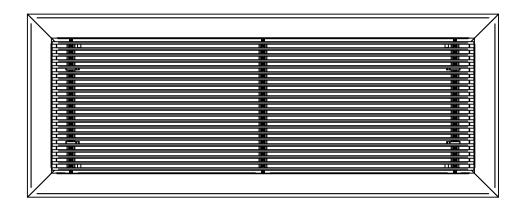
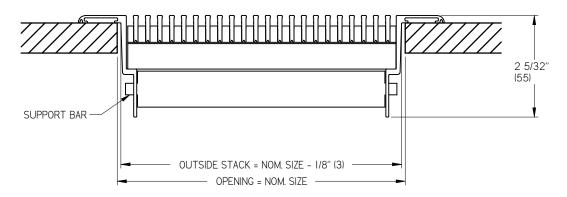




DFGL - LINEAR DISPLACEMENT FLOOR GRILLE





CONSTRUCTION:

- EXTRUDED ALUMINUM FRAME & CORE
- PRESSED CORE ASSEMBLY
- REMOVABLE CORE WITH CORE CLIPS

FASTENING OPTIONS:

- ☐ TYPE 0 NO HOLES
- ☐ TYPE A COUNTERSUNK SCREW MOUNTING (FRAMES 1000 AND 1250 ONLY)
- ☐ TYPE H STRAIGHT HOLES (FRAME 750 ONLY)
- ☐ TYPE B SPRING CLIP MOUNTING (SILL ONLY)

FINISH:

- ☐ B12 WHITE
 - (OPTIONAL FINISHES AVAILABLE)
- BAFFLE TO MATCH GRILLE FINISH(STANDARD)
- ☐ OPTIONAL BLACK BAFFLE

NOTES:

- MINIMUM SIZE 12" x 6" (305 x 152)
- MAXIMUM NOMINAL WIDTH 12" (305)
- MAXIMUM SECTION LENGTH 72" (1829)
- LENGTHS OVER 72" (1829) ARE MADE IN SECTIONS AND SHIPPED WITH SPLICE PLATES TO JOIN TOGETHER FOR A CONTINUOUS APPEARANCE
- CORE BARS ARE PARALLEL TO LONG DIMENSION
- UNITS WIDER THAN 12" (305) ARE NOT RECOMMENDED FOR FLOOR APPLICATIONS
- DESIGNED TO SUPPORT FOOT TRAFFIC ONLY NOT INTENDED TO SUPPORT MECHANICAL EQUIPMENT SUCH AS CARTS, FORKLIFTS, ETC.
- SCREWHOLE LOCATIONS PER FACTORY STANDARD
- FACTORY TOLERANCE +/- 1/32" (1) PER GRILLE SECTION
- ALL UNITS COME WITH INTERNAL BAFFLE

ALL METRIC DIMENSIONS () ARE SOFT CONVERTED. IMPERIAL DIMENSIONS ARE CONVERTED TO METRIC AND ROUNDED TO THE NEAREST MILLIMETER.

PROJECT:

ENGINEER:

CUSTOMER:

SUBMITTAL DATE:

SPEC. SYMBOL:

DFGL

LINEAR

DISPLACEMENT

FLOOR GRILLE

DFGL - LINEAR DISPLACEMENT FLOOR GRILLE

CORE STYLES:



□ 16A 15° DEFLECTION 1/4" (6) SPACING



□ 26C







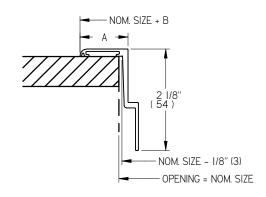
15° DEFLECTION

7/16" (11) SPACING

□ 27C 30° DEFLECTION 7/16" (11) SPACING



Frame Type	Α	В
□ 750	3⁄4" (19)	11/8" (29)
□ 1000	1" (25)	15/8" (41)
□ 1250	1¼" (32)	21/8" (54)



ALL METRIC DIMENSIONS () ARE	SOFT CONVERTED. IMPERIAL DIMENSIONS ARE CONVERTED TO	METRIC AND ROUNDED TO THE NEAREST N	MILLIMETER.	
PROJECT:		Ţ.	Price:	
ENGINEER:		DS	DFGL	
			LINEAR	
CUSTOMER:		250370	DISPLACEMENT FLOOR GRILLE	
SUBMITTAL DATE:	SPEC. SYMBOL:	2013/11/18		